



Fire & Hazard Control (FHC) custom engineers and builds each foam trailer to specific purchaser requirements. Foam monitors and nozzles are supplied by leading global manufacturers in various LPM / GPM ratings up to 40,000L/min (10,000 GPM)!

The foam plumbing system can be supplied with multiple 65mm (2.5") and/or 100mm (4"), 125mm (5"), 150mm (6") LDH hose inlets for water supply and similar sized outlets on multiple discharges. A variety of foam educting nozzles or foam injection systems are also available.

Foam concentrate storage totes are integrated into the trailer design for excellent load balance and low center of gravity. For initial attack a single or multiple 1,000L (265G) foam tote(s) can be installed.

These custom designed FHC foam trailers are equipped with suitable axles, tires, and suspension systems that meet GVWR requirements. The units are available in single or multiple axle configurations. The trailer steel framework and equipment or hosebed compartments can be fabricated in various configurations.

Additional hose and equipment compartments can be engineered to carry supplementary firefighting equipment.

FOAM SYSTEM TRAILER

Foam System Trailer

STANDARD AND OPTIONAL TRAILER FEATURES

CUSTOM BUILT DESIGN

- Engineered to specific purchaser dimensions available in trailer lengths of 3M (10') to 8M (26')
- All welded steel fabricated trailer sub-frame
- Non-slip diamond plate working surfaces
- Integral steel or aluminum fender assemblies
- Wide range of GVWR carrying capacities: 2 or 3 axles, suspensions, radial tires and steel wheels, with various trailer connection hitches, electric or hydraulic type brake systems
- Four (4) manually operated leveling jacks

FOAM CONCENTRATE TOTES

- One or two foam totes 1,000L (265G) installed center of trailer
- Custom built stainless steel or poly foam tanks in various sizes and shapes available

HOSE REEL AND ENCLOSURE

- UV protection steel enclosure with integral rotating access door
- Electric or manual rewind hose reel
- 45M (150') to 75M (250') x 25mm (1") or 38mm (1.5") hose
- Pistol grip nozzle

OPTIONAL HOSE STORAGE


- Custom designed hose bed for firefighting hand lines available as option
- Large diameter hose (LDH) hose bed optional

OPTIONAL STORAGE COMPARTMENTS

- Either steel or aluminum compartments available as options with custom designed compartment configurations
- Hinged doors or roll-up shutters available
- Equipment mounting provisions such as adjustable shelving, roll-out slide trays, tool and nozzle mounting boards

OPTIONAL WATER BALLAST TANK

 An integral ballast water tank can be installed under the walkway for high flow monitor installation







Foam System Trailer

THREE (3) AVAILABLE FOAM SYSTEMS

WATER DRIVEN FOAM PUMPS


- Fire Dos water driven foam pump, manually operated bypass valve
- Foam solution flows to 19,000L/min (5,000GPM)

DIRECT INJECTION FOAM SYSTEMS

- Foam-pro single point or multi-point flow-based foam injection systems
- Foam solution flows to 19,000L/min (5,000GPM)

DIRECT DRIVE FOAM PUMPS

- Trident positive displacement 115, 225, 340, 600, 1,135L/min (30, 60, 90, 160 or 300GPM) foam pumps. Diesel engine driven
- Ratio controllers, metering valves, balancing valves



SELF EDUCTING FOAM NOZZLE

• Self educting foam nozzle with flexible pickup hose

FOAM EDUCTOR SYSTEM

• Eductor system for handlines or hose reel

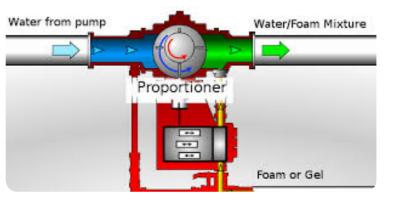
WATER INTAKES


- All stainless steel Type #316 piping
- Ball, butterfly, or gated valves gear, screw or electrically operated
- Gated 100mm, 125mm, 150mm (4", 5" or 6") LDH intakes
- Gated 65mm (2.5") intakes
- Water intake strainer (FireDos)

FOAM SOLUTION DISCHARGES

- All stainless steel Type #316 piping
- Ball, butterfly or gated valves gear, screw or electrically operated
- Gated 100mm, 125mm, 150mm (4", 5" or 6") LDH hose discharges
- Gated 65mm (2.5") hose discharges
- Gated 100mm (4") or larger monitor discharge











Foam System Trailer

Foam Monitors: Standard and Optional Features

- Standard 7,500 L/min (2,000 GPM) manually operated monitor
- Optional monitors with ratings of: 4,000 to 40,000 L/min (1,000 to 10,000 GPM)
- Optional handwheel operation or wireless remote control of the rotation, elevation and stream pattern



Manually Operated The rotation and elevation are manually controlled. Lock nuts

secure the position.

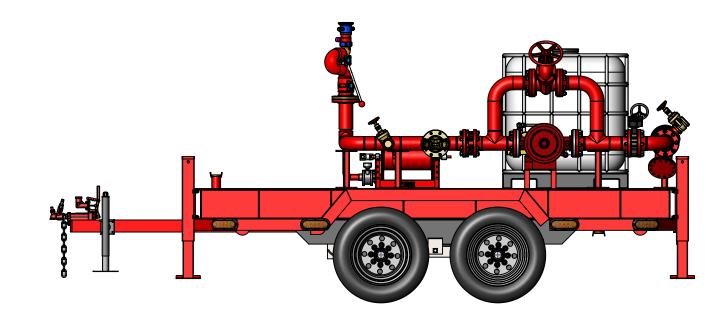


Gear Operated

Rotation and elevation are controlled with hand wheels.



Wireless Control Rotation and elevation are controlled remotely through a wireless interface.



Fire & Hazard Control Equipment Co. LTD. | Damman 2nd Industrial Area | Kingdom of Saudi Arabia | Tel.: +966 13 8121095 | Email: sales@fhcmfg.com Fire & Hazard Control makes every effort to ensure that the information and data provided are correct. However, we can accept no liability or guarantee that the information and data provided is up-to-date, correct and complete. This also applies for all other materials referred to. Nor is Fire & Hazard Control responsible for contents of such referenced information. Fire & Hazard Control reserves the right to modify or supplement the information or data provided without prior notice.